Enrollment Checklist First Time in College, Transfer, and Former Students



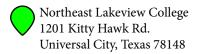
Getting Started	
	Find your AlamoINSTITUTE Visit www.alamo.edu/enroll/explore to learn about the AlamoINSTITUTES and Career Paths. Submit your application for admissions at www.applytexas.org for any one of our colleges: Northeast Lakeview College, Northwest Vista College, Palo Alto College, St. Philip's College, San Antonio College
	Activate AlamoNAVIGATE! ACES is the online center for all your student information. You will be able to register for classes, review your financial aid, and pay your tuition. Visit https://alamoaces.alamo.edu to log in. AlamoNAVIGATE is your personalized event path, displaying specific "To Do's" for your registration. After logging into ACES click the "Start Here" tab to access "AlamoNAVIGATE" and begin following your path to enrollment.
	AlamoNAVIGATE Event Path
	Submit Transcripts and Documents Verify the type of transcripts you must submit to your college. Transcripts must be official to be admitted to any College of the Alamo Colleges District.
	Need help paying for College? Submit your FREE Application for Federal Aid (FAFSA) at https://fafsa.ed.gov/
	<i>Turn in Shot Records</i> All students age 22 and younger must submit proof of the Bacterial Meningitis vaccinations. To turn in your shot records click "Secure Link" to access Magnus Health.
	Complete Go FAARR & Test Prep Modules Learn more about your rights and responsibilities with Go FAARR.
	Take your TSI Placement Test & Refreshers (if needed) Take your TSI Placement Test to determine your placement into College-Level Math and Writing. Refresher courses may be required, depending on your test scores.
	Sign up for Orientation Celebrate your transition to college! Learn more about your college programs and services at New Student Orientation (NSO).
	Meet with an advisor before registering Meeting with an advisor will help as you choose your degree plan and the courses you need. Register for your courses in ACES through AlamoSCHEDULER.
	Pay Tuition Pay vour tuition online by credit/debit card or visit your college bursar/business office to pay by cash. Payment plans may

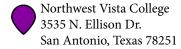
The Alamo Colleges District does not discriminate on the basis of race, color, religion, gender, national origin, age, disability, veteran status, genetic information or sexual orientation with respect to access, employment programs, or services. Inquiries or complaints concerning these matters should be brought to the attention of: Associate Vice Chancellor of Human Resources and Organizational Development, Title IX Coordinator, (210)485-0200. Address: Human Resources Department, 201 W. Sheridan, Bldg. A, San Antonio, Texas 78204.

also be available.

Additional Information

Visit a college:





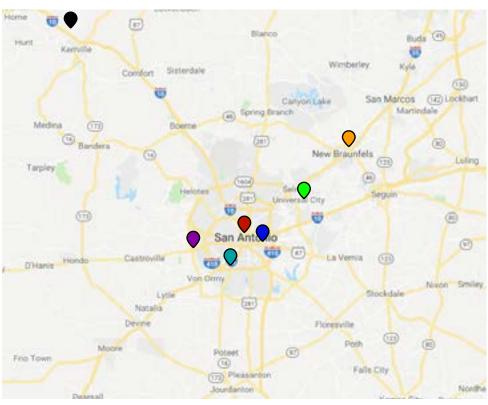
Palo Alto College 1400 W. Villaret Blvd. San Antonio, Texas 78224

St. Philip's College
1801 Martin Luther King Dr.
San Antonio, Texas 78203

San Antonio College 1819 N. Main Ave. San Antonio, Texas 78212

Greater Kerrville Center 1012 Barnett St. Kerrville, Texas 78208

Central Texas Technology Center 2189 FM 758 New Braunfels, Texas 78130



Off-Campus locations: http://alamo.edu/district/about-us/off-campus-sites/

What you can accomplish today! AlamoINSTITUTES Apply for Admissions Submit Official Transcripts Financial Aid Application

Financial Aid School Codes:

Northeast Lakeview College 042636

Northwest Vista College 033723

> Palo Alto College 016615

St. Philip's College 003608

San Antonio College 009163

Your Social Security Number must match on both your Apply Texas and FAFSA to receive financial aid.

Mail or Deliver your Official Transcripts

Northeast Lakeview College 1201 Kitty Hawk Rd. STCM - 101 Universal City, Texas 78148 Northwest Vista College 3535 N. Ellison Dr. CCC - 100 Universal City, Texas 78251

Palo Alto College 1400 W. Villaret PC - 117 San Antonio, Texas 78224

St. Philip's College 1801 Martin Luther King Dr. WEC - 203 San Antonio, Texas 78203 San Antonio College 1819 N. Main Ave. FAC 216 San Antonio, Texas 78212

- •Transcripts must be unopened and sealed in their original envelope to be accepted as an official transcript
- •Opened or unofficial transcripts will not be accepted for admissions
- •Once your transcript has been received you will be admitted