ALAMO COLLEGES

QUARTERLY INVESTMENT REPORT AS REQUIRED BY THE PUBLIC FUNDS INVESTMENT ACT FOR PERIOD BEGINNING MARCH 1, 2015 AND ENDING MAY 31, 2015

Summary of Changes in Market Value for the Quarter:

	Total
Market Value 5-31-15	\$ 183,191,300
Market Value 2-28-15	\$ 210,995,364
Total Change in Market Value	\$ (27,804,064)

Accrued income not included above: \$ 113,810

Market value above includes all investments, all interest and non-interest bank accounts per State Auditor's Office definition.

Noteworthy Items:

All Investment Officers are in compliance with required biennial PFIA training.

All Trustees are currently in compliance with required PFIA training.

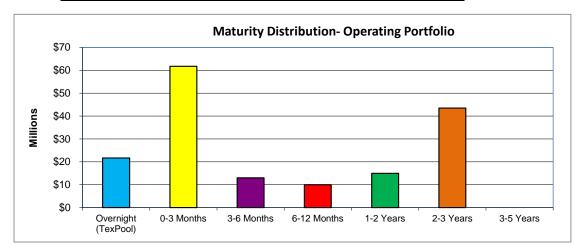
CERTIFICATIONS:

- (1) The Quarterly Investment Report presented as of February, 2015 is in compliance with Alamo Colleges' Investment Policy as adopted by the Board of Trustees of Alamo Colleges, as amended, on October 28, 2014
- (2) All funds have been invested in accordance with the investment strategies specified for each separate fund.

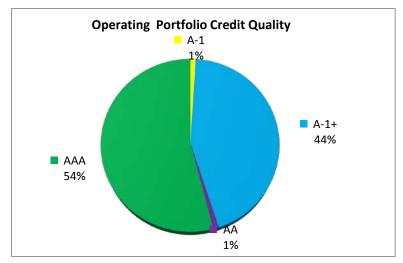
/s/	/s/				
Pamela K. Ansboury, CPA, M. Ed	Tracey Sulak Bedwell, CTP, MBA				
Associate Vice Chancellor, Finance & Fiscal Services	Treasurer				

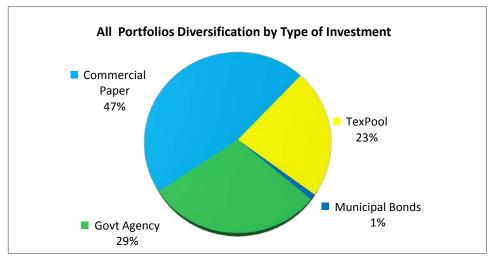
Alamo Colleges Investment Dashboard May 31, 2015

Operating Portfolio Statistics (including TexPool)						
Weighted Avg. Yield to Maturity	0.46%					
Weighted Avg. Days to Maturity	316					



Top Non-TexPool Holdings							
FFCB	\$	22,005,789					
FHLB		17,265,845					
U.S. Treasury		15,004,300					
J.P.Morgan Sec		14,994,940					
Univ of California		12,993,205					
Univ of TX		11,999,860					
FNMA		10,000,070					
Salvation Army		9,994,665					
Vanderbilt Univ		9,988,940					
Univ of Houston		6,999,440					
GE Capital Corp		4,998,705					
FHLMC		4,252,690					
At market value, excludes TexPool							





All information is at Market Value as of the report date.

"All Portfolios" consists of Operating, Debt/Construction/Other Funds, including TexPool overnight investments. Does not include Retainage or bank deposit accounts at Bank of America.

[&]quot;Operating Portfolio" is solely investments held for operations, including TexPool.

ALAMO COLLEGES DETAIL OF INVESTMENTS May 31, 2015

	1	1	1			<u> </u>	1				Days to	Days to		1	
Settle Date	Sec. Type	Sec. Description	CPN	Mty Date	Next Call	Call Type	Par Value	Orig Cost	Book Value	Market Value	Mty	Call	YTM	YTW	Credit Ratings
Settle Date	Зес. Туре	Sec. Description	CFIV	Wity Date	IVEAL CAII	Can Type	rai value	Orig Cost	BOOK Value	ivial ket value	ivity	Call	1 1 1 1 1 1	1100	Credit Natiligs
Operating Investn	nents														
02/25/15	AGCY BULET	FFCB	0.550	08/17/16			5,000,000.00	5,004,740.00	5,003,887.00	5,012,170.00	444		0.486	0.486	AA+ /Aaa /AAA
03/26/13	AGCY CALL	FNMA	0.650	09/26/16	06/26/15	ORTLY	5,000,000.00	4,999,000.00	4,999,620.40	4,996,365.00	484	26	0.656	0.656	AA+ /Aaa /AAA
11/21/12	AGCY CALL	FNMA	0.750	02/21/17	08/21/15	-	5,000,000.00	5,000,000.00	5,000,000.00	5,003,705.00	632	82	0.750	0.750	AA+ /Aaa /AAA
01/28/15	AGCY CALL	FHLB	1.100	07/28/17		ONE TIME	5,000,000.00	5,000,000.00	5,000,000.00	5,007,355.00	789	58	1.100	1.100	AA+ /Aaa /AAA
08/28/14	AGCY CALL	FFCB	1.090	08/28/17	08/28/15	CONT	6,915,000.00	6,902,898.75	6,905,909.06	6,926,568.80	820	89	1.150	1.150	AA+ /Aaa /AAA
11/18/14	AGCY BULET	FFCB	1.125	09/22/17			10,000,000.00	10,033,500.00		10,067,050.00	845		1.005	1.005	AA+ /Aaa /AAA
03/26/15	AGCY CALL	FHLMC	1.200	09/26/17	06/26/15	QRTLY	4,250,000.00	4,250,000.00	4,250,000.00	4,252,690.25	849	26	1.200	1.200	AA+ /Aaa /AAA
12/21/12	AGCY CALL	FHLB	1.000	11/09/17	06/09/15	MTHLY	5,000,000.00	5,000,000.00	5,000,000.00	4,995,360.00	893	9	1.000	0.999	AA+ /Aaa /AAA
02/27/15	AGCY CALL	FHLB	1.180	11/27/17	08/27/15	QRTLY	7,250,000.00	7,250,000.00	7,250,000.00	7,263,129.75	911	88	1.180	1.180	AA+ /Aaa /AAA
03/02/15	CP - INT	Univ of TX	0.130	06/02/15			5,000,000.00	5,000,000.00	5,000,000.00	5,000,000.00	2		0.130	0.130	A1+ /P1 /F1+
03/11/15	CP - INT	Univ of TX	0.120	06/10/15			7,000,000.00	7,000,000.00	7,000,000.00	6,999,860.00	10		0.120	0.120	A1+ /P1 /F1+
12/15/14	CP - DISC	J.P.Morgan Sec		07/10/15			5,000,000.00	4,991,375.00	4,998,375.00	4,999,030.00	40		0.301	0.301	A-1/P-1/F1+
03/12/15	CP - INT	Univ of Houston	0.130	07/14/15			7,000,000.00	7,000,000.00	7,000,000.00	6,999,440.00	44		0.130	0.130	A1+/P-1
05/26/15	CP - DISC	Caterpillar Fin Svc		07/20/15			1,218,000.00	1,217,851.13	1,217,867.37	1,217,763.71	50		0.080	0.080	A1/P1/F1
05/12/15	CP - DISC	Univ of California		08/06/15			5,000,000.00	4,998,208.35	4,998,625.00	4,998,605.00	67		0.150	0.150	A1+ /P1 /F1+
01/14/15	CP - DISC	J.P.Morgan Sec		08/11/15			10,000,000.00	9,980,841.67	9,993,491.70	9,995,910.00	72		0.331	0.331	A-1/P-1/F1+
12/17/14	CP - DISC	GE Capital Corp		08/14/15			5,000,000.00	4,990,666.67	4,997,122.20	4,998,705.00	75		0.281	0.281	A1+/ P1
03/17/15	CP - DISC	Salvation Army		08/18/15			5,000,000.00	`	4,997,616.65	4,997,475.00	79		0.220	0.220	A1+ /P1
05/26/15	CP - DISC	Salvation Army		08/27/15			5,000,000.00	4,997,675.00	4,997,825.00	4,997,190.00	88		0.180	0.180	A1+ /P1
05/12/15	CP - DISC	Univ of California		10/13/15			8,000,000.00	7,993,840.00	7,994,640.00	7,994,600.00	135		0.180	0.180	A1+ /P1 /F1+
05/11/15	CP - DISC	Vanderbilt Univ		12/16/15			10,000,000.00	9,984,791.70	9,986,250.00	9,988,940.00	199		0.250	0.250	A1+ /P1 /F1+
01/16/14	MUNICIPAL	City of El Paso, TX	0.622	08/15/15			1,560,000.00	1,560,000.000	1,560,000.00	1,560,062.400	76		0.622	0.622	AA/Aa/AA
12/17/14	TREAS NOTE	U.S. Treasury	0.250	08/15/15			5,000,000.00	5,002,929.690	5,000,915.75	5,001,955.000	76		0.162	0.162	AA+ /Aaa /AAA
12/17/14	TREAS NOTE	U.S. Treasury	0.250	10/15/15			5,000,000.00	5,001,953.130	5,000,878.25	5,003,125.000	137		0.203	0.203	AA+ /Aaa /AAA
02/18/15	TREAS NOTE	U.S. Treasury	0.750	10/31/17			5,000,000.00	4,966,796.880	4,970,253.50	4,999,220.000	884		1.000	1.000	AA+ /Aaa /AAA
	LGIP	TexPool					21,711,586	21,711,586	21,711,586	21,711,586	1		0.044	0.044	AAAm
Total Operating	5						164,904,586	159,838,654	164,862,143	164,987,861	300		0.395	0.395	
- 1./-	(0.1														
<u>Debt/Construction</u>	<u>n/Other</u> LGIP	TexPool- Debt Service/Constr	ruction				14,535,057	14,535,057	14,535,057	14,535,057	1		0.044	0.044	AAAm
		Text our peaced troop const.	· action				11,555,657	1 1,000,007		11,555,657	-		0.0	0.0	700
Total Debt/Cons	struction/Other						14,535,057	14,535,057	14,535,057	14,535,057					
Total Investments	s						179,439,643	174,373,711	179,397,200	179,522,918					
Retainage Accoun	nts for Constructi MMDA	on Money Market Deposit Acct.					961,314	961,314	961,314	961,314	1		0.070	0.070	FDIC/Collateral
		The second rect					301,314	302,314	301,314	301,014	-		0.070	0.070	0, 00
Other Bank Depos		Pank Danasita					2 707 000	2 707 000	2 707 000	2 707 000	4				FDIC/Callatar-1
	DDA	Bank Deposits					2,707,068	2,707,068	2,707,068	2,707,068	1		-	-	FDIC/Collateral
Total Investments	s/Bank Deposits						183,108,025	178,042,093	183,065,582	183,191,300					

ALAMO COMMUNITY COLLEGE DISTRICT Quarterly Investment Report (Including Deposits)

Investment or Deposit Type

May 31, 2015 Market Value

Publicly Traded Equity and Similar Investments Common Stock (U.S. and foreign stocks held in separately	w managed accounts or internally managed	
by institution investment staff; exclude mutual or commi		
Equity/Stock Mutual Funds	ingiou runus,	
Balanced Mutual Funds (where target allocation is > 50%	equities)	
"Commonfund" Equity Commingled Funds		
Other Equity Commingled Funds (if primarily invested in	publicly traded equities)	
Preferred Stock Other - list by type		
	icly Traded Equity and Similar Investments	0
"Other" Investments - Other than Publicly Traded Equit Real Estate (include direct ownership & investments in re		
REITs, or similar vehicles; include a portfolio of publicly		
allocation category rather than comprising part of a broa		
Other Real Asset Investments (e.g. investments in infrast	ructure funds)	
Private Equity		
Hedge Funds "Commonfund" Alternative Asset Commingled Funds (Rea	Lestato Brivato Equity Hodgo Eunds	
Commodities, etc.)	i Estate, Frivate Equity, fleuge Fullus,	
Annuities		
Commodities		
Collectibles		
Other - list by type	Publicly Traded Equity & Dobt Investments	
iotai Other Investments - Other than	Publicly Traded Equity & Debt Investments	0
Publicly Traded Debt & Similar Investments>1 year ma	turity	
U.S. Government Securities ("Treasuries")		4,999,220
U.S. Government Agency Securities ("Agencies") Mortgage Pass-Throughs - "Agency"		53,524,394
Mortgage Pass-Throughs - "Private Label"		
Asset-Backed Securities (ABS) (other than mortgage-back	ked securities)	
Sovereign Debt (non-U.S.)		
Municipal Obligations		
Collateralized Mortgage Obligations (CMOs) - list below b Interest Only Strips (IOs)	y category	
Principal Only Strips (POs)		
Inverse Floaters		
Stated Final Maturity longer than 10 years		
Other CMOs - "Agency"		
Other CMOs - "Private Label" Corporate Obligations (U.S. or foreign companies) - list b	alow by rating	
Highly Rated (AAA/AA or equivalent)	elow by rating	
Other Investment Grade (A/BBB or equivalent)		
High Yield Bonds (<bbb equivalent)<="" or="" td=""><td></td><td></td></bbb>		
Not Rated (NR)	death the CEO	
Fixed Income/Bond Mutual Funds (longer term; registered Balanced Mutual Funds (where target allocation is > 50%		
"Commonfund" Fixed Income/Bond Commingled Funds	bolids of other debt securities)	
Other Fixed Income/Bond Commingled Funds (primarily i	nvested in publicly traded debt securities;	
not registered with the SEC)		
GICs (Guaranteed Investment Contracts)		
Other - list by type	Traded Debt & Similar Investments - 1 year	F0 F22 /14
Total Publiciy	Traded Debt & Similar Investments >1 year	58,523,614
Short-Term Investments & Deposits		
U.S. Government Securities ("Treasuries")		10,005,080
U.S. Government Agency Securities ("Agencies") Bankers' Acceptances		0
Commercial Paper - A1/P1 (or equivalent)		73,187,519
Other Commercial Paper - lower rated		.5,15,7517
Repurchase Agreements (Repos)		
Money Market Mutual Funds (registered with the SEC)	d Fore de (or other and or the transfer	
Short-Term Mutual Funds Other than Money Market Mutual Public Funds Investment Pool Created to Function as a Mo	. •	hut "2a7-like")
TexPool (and TexPool Prime)	oney market mutuan runu (not registered W/ SEC	36,246,643
Other Public Funds Investment Pools Functioning as Mo	ney Market Mutual Funds	30,2 10,040
Other Investment Pools - Short-Term (not created to fund	ction as a money market mutual fund)	
Certificates of Deposit (CD) - Nonnegotiable		
Certificates of Deposit (CD) - Negotiable		2 (/0 202
Bank Deposits Cash Held at State Treasury		3,668,382
Securities Lending Collateral Reinvestments (direct investments or sha	are of pooled collateral)	
Other - Municipal Debt < 1 year		1,560,062
	Total Short-Term Investments & Deposits	124,667,686
	TOTAL INVESTMENTS and DEPOSITS	183,191,300
	TOTAL EVELLIDING DANK DEDOSITS	170 522 010

TOTAL EXCLUDING BANK DEPOSITS

179,522,918