ALAMO COLLEGES

QUARTERLY INVESTMENT REPORT AS REQUIRED BY THE PUBLIC FUNDS INVESTMENT ACT FOR PERIOD BEGINNING JUNE 1, 2015 AND ENDING AUGUST 31, 2015

Summary of Changes in Market Value for the Quarter:

	Total
Market Value 8-31-15	\$ 149,490,181
Market Value 5-31-15	\$ 183,191,300
Total Change in Market Value	\$ (33,701,119)

Market value above includes all investments, all interest and non-interest bank accounts per State Auditor's Office definition.

Noteworthy Items:

Accrued income not included above:

All Investment Officers are in compliance with required biennial PFIA training.

All Trustees are currently in compliance with required PFIA training.

CERTIFICATIONS:

(1) The Quarterly Investment Report presented as of August, 2015 is in compliance with Alamo Colleges' Investment Policy as adopted by the Board of Trustees of Alamo Colleges, as amended, on October 28, 2014

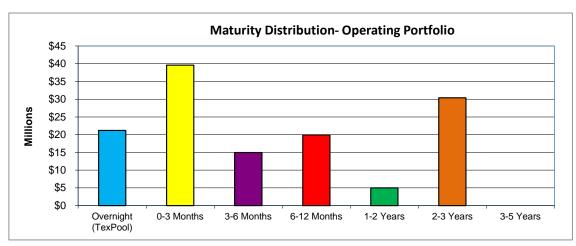
101.820

(2) All funds have been invested in accordance with the investment strategies specified for each separate fund.

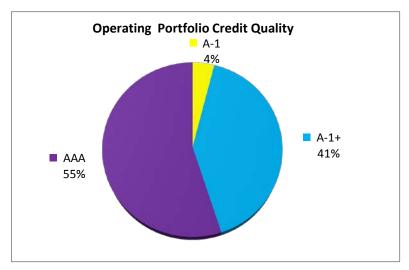
/s/	/s/				
Pamela K. Ansboury, CPA, M. Ed	Tracey Sulak Bedwell, CTP, MBA				
Associate Vice Chancellor, Finance & Fiscal Services	Treasurer				

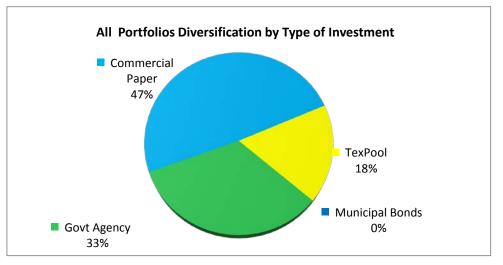
Alamo Colleges Investment Dashboard August 31, 2015

Operating Portfolio Statistics (including TexPool)						
Weighted Avg. Yield to Maturity	0.44%					
Weighted Avg. Days to Maturity	272					



Top Non-TexPool Holdings							
FFCB	\$	20,050,325					
FHLMC		10,340,291					
Univ of TX		10,000,150					
Vanderbilt Univ		9,995,540					
U.S. Treasury		9,991,375					
J.P.Morgan Sec		9,957,840					
Univ of CA		7,998,952					
Salvation Army		6,499,025					
FNMA		4,999,950					
FHLB		4,999,820					
Toyota Mtr Cr		4,989,750					
Harvard Univ		4,616,889					
At market value, excludes TexPool							





All information is at Market Value as of the report date.

"All Portfolios" consists of Operating, Debt/Construction/Other Funds, including TexPool overnight investments. Does not include Retainage or bank deposit accounts at Bank of America.

[&]quot;Operating Portfolio" is solely investments held for operations, including TexPool.

ALAMO COLLEGES DETAIL OF INVESTMENTS August 31, 2015

				1							Days to	Days to			
Settle Date	Sec. Type	Sec. Description	CPN	Mty Date	Next Call	Call Type	Par Value	Orig Cost	Book Value	Market Value	Mty	Call	YTM	YTW	Credit Ratings
	,									•					
Operating Investn															
08/28/15	AGCY DISCO	FHLMC		04/19/16			5,000,000.00	4,989,881.94	4,990,054.15	4,990,890.00	232		0.311	0.311	AA+ /Aaa /AAA
02/25/15	AGCY BULET	FFCB	0.550	08/17/16			5,000,000.00	5,004,740.00	5,003,086.95	5,004,680.00	352		0.486	0.486	AA+ /Aaa /AAA
11/21/12	AGCY CALL	FNMA	0.750	02/21/17	11/21/15	QRTLY	5,000,000.00	5,000,000.00	5,000,000.00	4,999,950.00	540	82	0.750	0.750	AA+ /Aaa /AAA
11/18/14	AGCY BULET	FFCB	1.125	09/22/17	00/00/45	A ATLLLY	10,000,000.00		10,024,357.50		753	0	1.005	1.005	AA+ /Aaa /AAA
12/21/12	AGCY CALL AGCY CALL	FHLB	1.000	11/09/17	09/09/15		5,000,000.00	5,000,000.00	5,000,000.00	4,999,820.00	801	9 88	1.000	0.999 1.007	AA+ /Aaa /AAA
08/27/15 06/29/15	AGCY CALL	FHLMC FFCB	1.000 1.090	11/27/17 12/29/17	09/29/15	ONE TIME CONT	3,275,000.00 5,000,000.00	3,274,508.75 4,996,250.00	3,274,510.75 4,996,505.45	3,264,192.50 4,997,595.00	819 851	29	1.007 1.121	1.121	AA+ /Aaa /AAA AA+ /Aaa /AAA
06/25/15	AGCY CALL	FHLMC	1.300	06/25/18	09/25/15		2,085,000.00	2,085,000.00	2,085,000.00	2,085,208.50	1,029	25	1.300	1.300	AA+ /Aaa /AAA
00/23/13	AGCT CALL	Subtotal	1.300	00/23/18	09/23/13	QKILI	2,065,000.00	2,065,000.00	, ,	40,390,386.00	1,029	23	1.500	1.300	AAT /Add /AAA
		Subtotal							40,373,314.00	40,330,300.00					
08/24/15	CP - DISC	City of Austin, TX		09/09/15			3,601,000.00	3,600,743.93	3,600,871.95	3,600,920.78	9		0.160	0.160	A1/F1
07/20/15	CP - DISC	Caterpillar Fin Svc		09/14/15			1,885,000.00	1,884,648.13	1,884,918.32	1,884,890.67	14		0.120	0.120	A1/P1/F1
06/10/15	CP - INT	Univ of TX	0.140	09/14/15			5,000,000.00	5,000,000.00	5,000,000.00	5,000,150.00	14		0.140	0.140	A1+ /P1 /F1+
08/31/15	CP - DISC	Harvard Univ		09/16/15			4,617,000.00	4,616,815.32	4,616,826.86	4,616,889.19	16		0.090	0.090	A1+ /P1
08/05/15	CP - INT	Univ of TX	0.200	10/02/15			5,000,000.00	5,000,000.00	5,000,000.00	5,000,000.00	32		0.200	0.200	A1+ /P1 /F1+
05/12/15	CP - DISC	Univ of CA		10/13/15			8,000,000.00	7,993,840.00	7,998,320.00	7,998,952.00	43		0.180	0.180	A1+/P1/FI+
08/27/15	CP - DISC	Salvation Army		10/19/15			6,500,000.00	6,498,086.11	6,498,266.65	6,499,025.00	49		0.200	0.200	A1+ /P1
05/11/15	CP - DISC	Vanderbilt Univ		12/16/15			10,000,000.00	9,984,791.70	9,992,638.90	9,995,540.00	107		0.250	0.250	A1+ /P1 /F1+
07/14/15	CP - DISC	Toyota Mtr Cr		02/11/16			5,000,000.00	4,989,105.56	4,991,623.60	4,989,750.00	164		0.371	0.371	A1+ /P1
08/31/15	CP - DISC	J.P.Morgan Sec		03/31/16			5,000,000.00	4,983,137.50	4,983,216.65	4,981,660.00	213		0.572	0.572	A-1/P-1/F1+
08/18/15	CP - DISC	J.P.Morgan Sec		05/13/16			5,000,000.00	4,974,594.44	4,975,916.65	4,976,180.00	256		0.683	0.683	A-1/P-1/F1+
		Subtotal							59,542,599.58	59,543,957.64					
12/17/14	TREAS NOTE	U.S. Treasury	0.250	10/15/15			5,000,000.00	5,001,953.13	5,000,284.15	5,000,100.00	45		0.203	0.203	AA+ /Aaa /AAA
02/18/15	TREAS NOTE	U.S. Treasury	0.750	10/31/17			5,000,000.00	4,966,796.88	4,973,303.60	4,991,275.00	792		1.000	1.000	AA+ /Aaa /AAA
02/10/15		Subtotal	0.750	10,51,1,			3,000,000.00	1,500,750.00	9,973,587.75	9,991,375.00	,,,_		1.000	1.000	701.770077001
									, ,						
	LGIP	TexPool					21,211,036	21,211,036	21,211,036	21,211,036	1		0.072	0.072	AAAm
Total Operating	;						131,174,036	131,089,430	131,100,738	131,136,755	272		0.444	0.444	
Debt/Construction	n/Other														
Deby construction	LGIP	TexPool- Debt Service					186	186	186	186	1		0.072	0.072	AAAm
	LGIP	TexPool- Construction					1,336,591	1,336,591	1,336,591	1,336,591	1		0.072	0.072	AAAm
	LGIP	TexPool- Other Funds					13,101,828	13,101,828	13,101,828	13,101,828	1		0.072	0.072	AAAm
							, ,	, ,							
Total Debt/Cons	struction/Other						14,438,606	14,438,606	14,438,606	14,438,606					
Total Investment	S						145,612,642	145,528,035	145,539,344	145,575,360					
Retainage Accounts for Construction															
	MMDA	Money Market Deposit Acct.					506,949	506,949	506,949	506,949	1		0.070	0.070	FDIC/Collateral
Other Bank Depos															
	DDA	Bank Deposits					3,407,872	3,407,872	3,407,872	3,407,872	1		-	-	FDIC/Collateral
Total Investment	s/Bank Deposit	s					149,527,462	149,442,856	149,454,164	149,490,181					

ALAMO COMMUNITY COLLEGE DISTRICT Quarterly Investment Report (Including Deposits)

Investment or Deposit Type

August 31, 2015 Market Value

145,575,360

TOTAL EXCLUDING BANK DEPOSITS

Dublish Traded Equity and Circles Investments		
Publicly Traded Equity and Similar Investments Common Stock (U.S. and foreign stocks held in separately m	nanaged accounts or internally managed	
by institution investment staff; exclude mutual or comming		
Equity/Stock Mutual Funds		
Balanced Mutual Funds (where target allocation is > 50% equ "Commonfund" Equity Commingled Funds	uities)	
Other Equity Commingled Funds (if primarily invested in pul	blicly traded equities)	
Preferred Stock		
Other - list by type	T 1-15	
Total Publici	y Traded Equity and Similar Investments	0
"Other" Investments - Other than Publicly Traded Equity a	and Debt Investments	
Real Estate (include direct ownership & investments in real		
REITs, or similar vehicles; include a portfolio of publicly tra		
allocation category rather than comprising part of a broadl Other Real Asset Investments (e.g. investments in infrastruc		
Private Equity		
Hedge Funds		
"Commonfund" Alternative Asset Commingled Funds (Real Est Commodities, etc.)	state, Private Equity, Hedge Funds,	
Annuities		
Commodities		
Collectibles		
Other - list by type Total "Other" Investments - Other than Pu	hlicly Traded Equity & Debt Investments	
Total Other Investments - Other than Pu	Shory Traded Equity & Debt Investments	U
Publicly Traded Debt & Similar Investments>1 year matur	ity	
U.S. Government Securities ("Treasuries")		4,991,275
U.S. Government Agency Securities ("Agencies") Mortgage Pass-Throughs - "Agency"		40,390,386
Mortgage Pass-Throughs - "Private Label"		
Asset-Backed Securities (ABS) (other than mortgage-backed	I securities)	
Sovereign Debt (non-U.S.) Municipal Obligations		
Collateralized Mortgage Obligations (CMOs) - list below by c	ategory	
Interest Only Strips (IOs)	atogo. y	
Principal Only Strips (POs)		
Inverse Floaters		
Stated Final Maturity longer than 10 years Other CMOs - "Agency"		
Other CMOs - "Private Label"		
Corporate Obligations (U.S. or foreign companies) - list belo	ow by rating	
Highly Rated (AAA/AA or equivalent)		
Other Investment Grade (A/BBB or equivalent) High Yield Bonds (<bbb equivalent)<="" or="" td=""><td></td><td></td></bbb>		
Not Rated (NR)		
Fixed Income/Bond Mutual Funds (longer term; registered w		
Balanced Mutual Funds (where target allocation is > 50% bo "Commonfund" Fixed Income/Bond Commingled Funds	nds or other debt securities)	
Other Fixed Income/Bond Commingled Funds (primarily inve	ested in publicly traded debt securities;	
not registered with the SEC)	, ,	
GICs (Guaranteed Investment Contracts)		
Other - list by type	ded Balaka Circilar Incorder and a discord	
Total Publicity Tra	aded Debt & Similar Investments >1 year	45,381,661
Short-Term Investments & Deposits		
U.S. Government Securities ("Treasuries")		5,000,100
U.S. Government Agency Securities ("Agencies") Bankers' Acceptances		0
Commercial Paper - A1/P1 (or equivalent)		59,543,958
Other Commercial Paper - Iower rated		
Repurchase Agreements (Repos)		
Money Market Mutual Funds (registered with the SEC) Short-Term Mutual Funds Other than Money Market Mutual F	funds (registered with the SEC)	
Public Funds Investment Pool Created to Function as a Mone		but "2a7-like")
TexPool (and TexPool Prime)	, ,	35,649,642
Other Public Funds Investment Pools Functioning as Money		
Other Investment Pools - Short-Term (not created to function Certificates of Deposit (CD) - Nonnegotiable	он аз а тпопеу ттагкет mutuai tung)	
Certificates of Deposit (CD) - Negotiable Certificates of Deposit (CD) - Negotiable		
Bank Deposits		3,914,821
Cash Held at State Treasury		
Securities Lending Collateral Reinvestments (direct investments or share of ther	of pooled collateral)	n
	otal Short-Term Investments & Deposits	104,108,520
	TOTAL INVESTMENTS and DEPOSITS	149,490,181